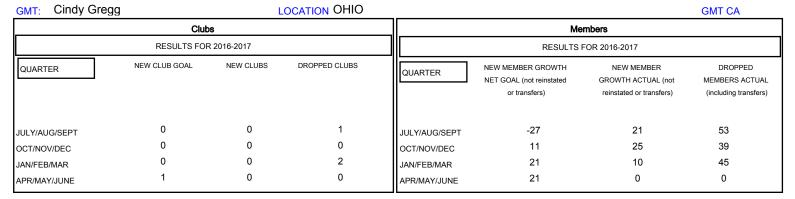
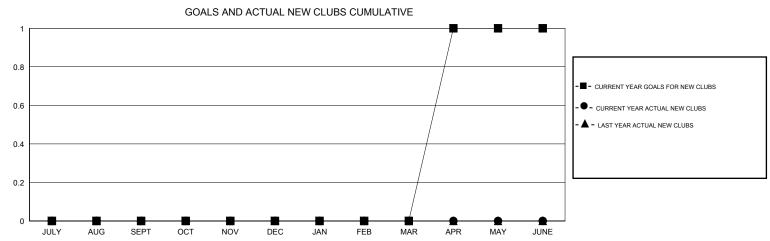


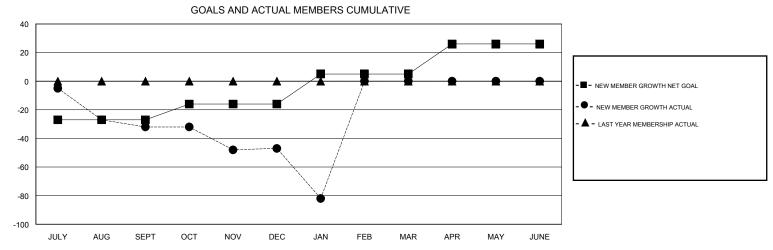
MONTHLY MEMBERSHIP PROGRESS REPORT

District 13 OH4

Results as of: 1/31/2017







DROPPED CLUBS: 3 DROPPED MEMBERS		23 CLUBS OF 65 ADDED 1 OR MORE NEW MEMBERS	GENDER DISTR MALE FEMALE	1,150 (70.29%) 486 (29.71%)	
DECEASED	19	CLICK HERE FOR CUMULATIVE MEMBERSHIP DATA	TOTAL FAMILY UNIT MEMBERS		293
CLUB CANCELLED	34		FAMILY MEMBERS PAYING HALF 1:		450
OTHER	86				150
TOTAL	139				